

Capital Markets Day

7 November 2019

We help put people on a path to a better everyday life

Welcome



- CEO since Feb-18
- Board member since '14
- Previously Head of European Investment Banking at UBS

Malcolm Le May



- CFO since Nov-18
- Previously CFO of Just Group plc

Simon Thomas



- Vanquis Bank
 MD since Apr-19
- Previously CEO of Shop Direct FS and Sainsburys Bank



- Moneybarn MD since Jan-17
- Previously
 Moneybarn
 Commercial
 Director



- CCD MD since Sep-17
- Previously MD of 118118 Money, Amigo and CCD

Neil Chandler

Shamus Hodgson

Chris Gillespie

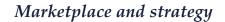
Today's presentation

Timing	Session		Presenter
1.30-1:55	2	Marketplace and strategy	Malcolm Le May
1:55-2.35	VANQUIS	Vanquis Bank	Neil Chandler
2.35-3.00	moneybarn credit you can trust y	Moneybarn	Shamus Hodgson
3.00-3.20	555	Coffee break	
3.20-4.00	Provident satsuma.	CCD	Chris Gillespie
4.00-4.15		Funding and capital	Simon Thomas
4.15-4.30	~~	Investment case	Malcolm Le May



Marketplace and strategy

Malcolm Le May – Chief Executive Officer





Executive summary

W	ho	we
	ar	е

• Specialist lender for the 1 in 5 UK adults not well served by the mainstream

Current position

- Market leader with 2.4m customers across the group
- Resilient customers and businesses with counter cyclical opportunity
- Successfully managing through tougher regulation
- New Blueprint supports sustainable market leadership
- Q3 trading in line with internal plans

Growth ambitions

- Substantial opportunities to take the group forward:
 - Markets, products and digital
 - Costs, funding and capital
- Clear strategic focus to deliver our "Vision for the Future"
- Medium term direction to evolve Vanquis Bank to become a broader bank for the underserved

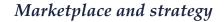
Financial targets

• Group medium term targets:

- Receivables growth 5-10% p.a. to c.£3bn (Current: £2.1bn)
- **ROE 20-25%**¹ (Current: c.18%)

- Cost income ratio 38%
 (2018: 43%)
- Dividend cover ≥ 1.4x
 (2018: 4.7x)

¹ Based on TCR of 25.5%





Putting people on a path to a better everyday life through our market leading businesses



Credit cards and personal loans

c.1.8m customers¹

c.£1,425m receivables1

Provident

Home credit loans

c.0.4m customers¹

c.£190m receivables1

PFG Provident Financial Group

- Providing financial inclusion for over 135 years
- Responsible lender to consumers whose needs are not well served by mainstream lenders
- Tailored business models for our customer segments

Secured vehicle finance

c.0.1m customers¹

c.£490m receivables1



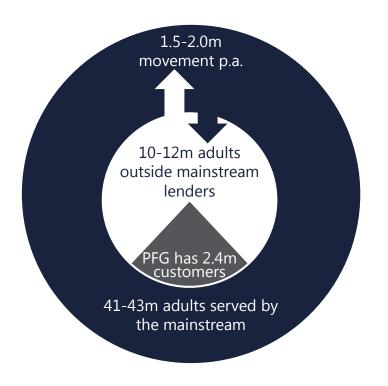
Digital loans
c.0.1m customers¹
c.£45m receivables¹





Specialist lender for the 1 in 5 UK adults not well served by the mainstream

Significant opportunity to grow remains



Consumers may not be well served by the mainstream for a number of reasons



Experienced a **significant life event** e.g. divorce, loss of a job, etc.



New to credit in the UK and therefore have little or no credit history



Looking to build or rebuild their credit rating



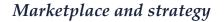
Managing everyday life on **low**, **irregular or average incomes** with no savings



Have **variable incomes** e.g. selfemployed, a number of part time jobs

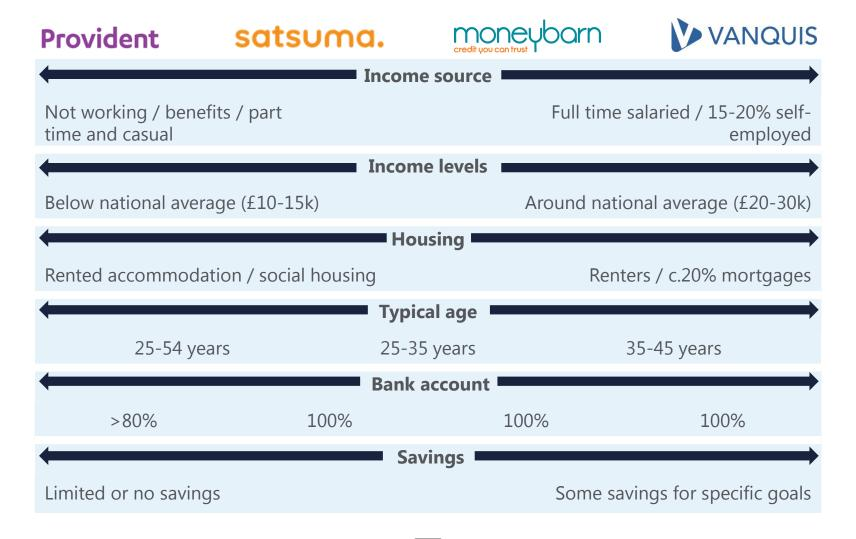


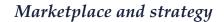
Value a more tailored product and service





Our customers' typical characteristics







Our customers' core needs

Our customers tell us what they want from us:

Access a	and a	ccep	tance
----------	-------	------	-------

I need someone to say yes, and give me credit

I need to trust you

Affordability

I need my repayments to be manageable and affordable

It's the cost per month / week that is important to me

Empathy and flexibility

Recognise that my circumstances can change

I need to not feel judged or patronised

Ease and convenience

I need dealing with you to be quick and easy

I need simplicity

Reward

I need to improve my credit score (build and re-build)

I need the cost of credit to reduce over time


Marketplace and strategy



Our customers (video)

We spoke to a handful of people from across PFG to hear about their everyday lives. Here's what they had to say...

You will be able to listen to the customer interviews on the Capital Markets Day audio on demand on the PFG website.





Resilient customers and business models with counter cyclical opportunity





Used to living month to month, on tight budgets and managing financial bumps along the way, even during economic growth



Lower levels of indebtedness versus prime customers (typically not mortgaged)



More accustomed to job changes or have multiple jobs





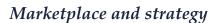
Core competencies mean we are well placed should mainstream lenders tighten credit underwriting and more customers flow into our market



Capabilities stronger than they were in 2008



We have several levers to quickly tighten underwriting if necessary and protection from strong risk-adjusted margins

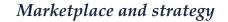




Highly regulated landscape with significant ongoing change

	VANQUIS	moneybarn credit you can trust	Provident	satsuma.
	GDPR (May-18)			
EU	PSDII (Staged to Mar-21)			
	Living wage and pensions auto enrolment rates (Apr-19)			
UK Government	Breathing space (estimated 2021)			
ok dovernment	Gambling commission consultation (pre Apr-20)		HMRC review of self- employed status of agents	
	SMCR (Dec-19)			
FCA / PRA	CCMS remedies (e.g. persistent debt Q1-20)		High cost credit review (CP 18/43)	
	Minimum payment de-anchoring consultation (Date TBC)	Review of motor finance market (Mar-19)		Review of creditworthiness and lending processes in high cost short term credit (Date TBC)
	Duty of care consultation (TBC)			
	Affordability guidance (PS18/19)			
	ICAAP / ILAAP			
СВІ	Possible Irish rate cap bill			
FOS	Customer complaints			

PFG is working closely with our regulators and successfully managing through increased regulation and the associated business impacts





Our new Blueprint provides sustainable long term direction, customer centricity and unifies colleagues

New Blueprint – Springboard for change



- Purpose: refreshed to unify and give long term direction
- Strategic drivers: critical pillars
- Behaviours: embedding an improved culture

Supported by:


- Training and development
- Performance management
- KPI measurement

Increased focus on more sustainable models

Increased customer centricity

Unifying colleagues

Ensuring sustainable leadership in our sector





Significant opportunities to take the group forward

Market and product

1 Growing markets and / or growing market share



2 Expanding product range, distribution and digital



3 Moving into other non-mainstream markets

- Digital personal loans
- Near prime motor finance

Costs, funding and capital

4 Costs, funding and capital opportunities





Medium term – Evolve Vanquis Bank to become a broader bank for the underserved

Future bank = Vanquis Bank + Moneybarn



Funded through:

- Retail deposits (fixed term and instant access)
- Securitisation

Product offering:

- Revolving credit (Vanquis cards)
- Secured finance (Moneybarn)
- Loans (Vanquis loans)
- Financial Fitness
- Helping customers save

CCD

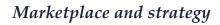
Provident satsuma.

Funded through:

- RCF
- Wholesale

Product offering:

- Provident:
 - Home credit
 - Provident Direct
- Satsuma:
 - High cost short term credit
 - Personal loans





Conclusion

Who we are	✓ Specialist lender for the 1 in 5 UK adults not well served by the mainstream		
Current position	 ✓ Market leader with 2.4m customers across the group ✓ Resilient customers and businesses with counter cyclical opportunity ✓ Successfully managing through tougher regulation ✓ New Blueprint supports sustainable market leadership ✓ Q3 trading in line with internal plans 		
Growth ambitions	 ✓ Substantial opportunities to take the group forward: Markets, products and digital Costs, funding and capital ✓ Clear strategic focus to deliver our "Vision for the Future" ✓ Medium term direction to evolve Vanquis Bank to become a broader bank for the underserved 		
Financial targets	 ✓ Group medium term targets: – Receivables growth 5-10% p.a. to c.£3bn (Current: £2.1bn) – ROE 20-25%¹ (Current: c.18%) – Dividend cover ≥ 1.4x (2018: 4.7x) 		

¹ Based on TCR of 25.5%



Neil Chandler - Managing Director, Vanquis Bank





Executive summary

Who we	 Well capitalised, liquid bank with further capital and funding opportunities
are	 A leading specialist player in a large, established and growing cards market
Commont	 We are better at understanding our customers and what they need Well progressed through the recalibration of the model:
Current position	 Persistent debt
	 ROP income attrition
	 Customer and culture
	Delivering profitable growth while recalibrating our model:
	 Strong new customer origination engine
	 – CLI balance growth on strong upward recovery track
Growth	 Credit card innovation (white label partnerships / self-employed card)
ambitions	– Digital programme
	 Cost programme
	 Unsecured personal loans opportunity
	 Leveraging core capabilities in credit risk and data and analytics
Financial targets	• Targeting c.£2bn receivables and c.20-25% ROE in the medium term





Who we are	 Well capitalised, liquid bank with further capital and funding opportunities A leading specialist player in a large, established and growing cards market
Current position	 We are better at understanding our customers and what they need Well progressed through the recalibration of the model: Persistent debt ROP income attrition Customer and culture
Growth ambitions	 Delivering profitable growth while recalibrating our model: Strong new customer origination engine CLI balance growth on strong upward recovery track Credit card innovation (white label partnerships / self-employed card) Digital programme Cost programme Unsecured personal loans opportunity Leveraging core capabilities in credit risk and data and analytics
Financial targets	• Targeting c.£2bn receivables and c.20-25% ROE in the medium term





Well capitalised, liquid bank with further capital and funding opportunities



Vanquis Bank

Well capitalised

Highly liquid

- Credit cards
- Personal loans

Highly capital generative

Fully funded by retail deposits

Comfortable liquid asset buffer

Excess capital passed to PFG as dividends

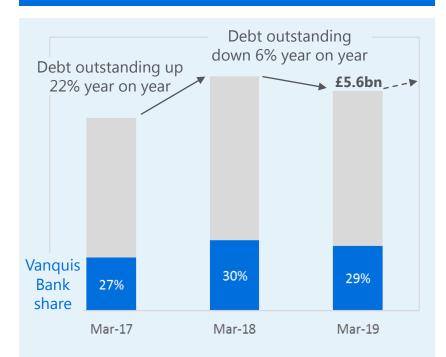
Stable and maturity matched to card assets

Proven ability to raise significant new flows



A leading specialist player in a large, established and growing cards market

Market size and share



 Debt outstanding in the credit card market grew at a compound annual growth rate of 7% in the two years to Mar-19, driven by new account openings

Market attraction

- Everyday product
- Transacting importance growing given move to digital
- High cultural adoption and acceptance in the UK

Market features

- Market: Several recent new entrants (e.g. 118118 Money and Tandem)
- Model: Typically low and grow through credit line increases, increasingly through internet affiliates
- Tech: Mobile apps, contactless, digital onboarding and soft search prevalent



Who we are

- Well capitalised, liquid bank with further capital and funding opportunities
- A leading specialist player in a large, established and growing cards market

Current position

- We are better at understanding our customers and what they need
- Well progressed through the recalibration of the model:
 - Persistent debt
 - ROP income attrition
 - Customer and culture

Growth ambitions

- Delivering profitable growth while recalibrating our model:
 - Strong new customer origination engine
 - CLI balance growth on strong upward recovery track
 - Credit card innovation (white label partnerships / self-employed card)
 - Digital programme
 - Cost programme
 - Unsecured personal loans opportunity
 - Leveraging core capabilities in credit risk and data and analytics

Financial targets

Targeting c.£2bn receivables and c.20-25% ROE in the medium term



We are better at understanding our customers and what they need



84%

felt that Vanquis Bank helped them to improve their credit rating

76% are satisfied with their credit limits

80%
feel that the Vanquis Bank credit card meets their needs

'Improve' customers' financial wellbeing

- √ Getting access to credit / payments
- **✓** Improve credit rating
- **✓** Alleviate an emergency
- ✓ Manageable credit limit growth
- ✓ Reducing cost of credit over time
- **✓** Pathway to prime borrowing
- **✓** Treating customers empathetically during difficulty





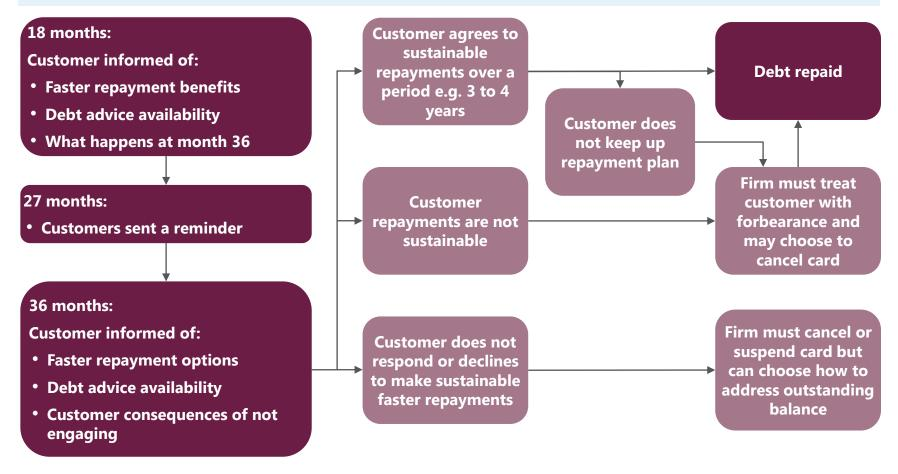
Regulatory landscape continuously evolves and always presents new challenges for the industry to overcome

Approaching ... on the horizon **Payment Services Directive II** E-Commerce **Timeline: Feb-20 to Mar-21** FCA fair treatment of vulnerable **Breathing space** customers **Timeline: Early 2021 Payment Services Directive II Timeline: Feedback due Q1-20** Accessing account information **Timeline: Mar-20** Persistent debt (PD) **Credit Information Services** FCA de-anchoring **Thematic Review** Timeline: Starts Mar-20 Timeline: TBD **Timeline: Spring 2020 Gambling Commission call for** evidence **FCA** Other **Timeline: pre Apr-20**



Persistent debt: regulatory overview

A customer's "PD clock" is started when the total fees and interest paid over 18 months exceeds total repayment of principal debt (excluding customers where the balance falls below £200)

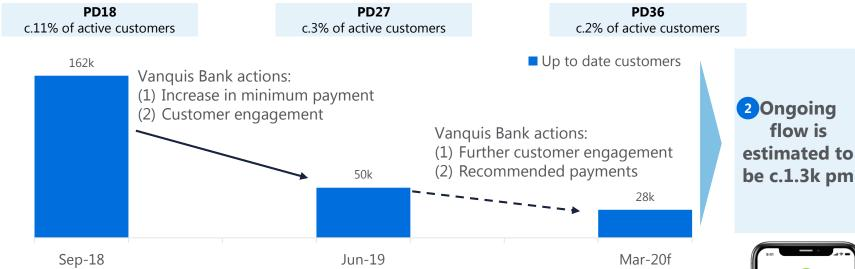




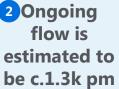


On track to significantly reduce PD population and manage impact

1 Sept 2018 PD Cohort



- 3 Front book Reducing the flow into PD relative to initial cohort:
 - (1) 69.9% APR card stopped
 - (2) Minimum payment due increased / recommended payments
 - (3) Progressive pricing strategies
 - (4) Customer engagement strategies
 - (5) Credit line increases reduced

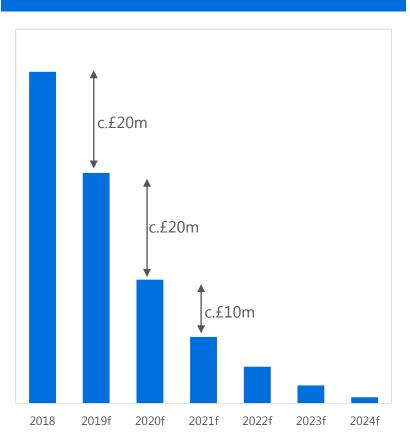






Managing back book ROP income attrition

ROP income



- ✓ Successful closure of refund programme, within original provision
- ✓ Customer feedback reinforces value of the ROP
- ✓ Enhancement plan to increase customer value on the back book
- ✓ Sales of a new ROP product remain under discussion with FCA the Vanquis Bank plan does not include any future sales of ROP



Multiple initiatives on customer and culture



Group Blueprint rollout and embedding



Vanquis Bank organisation design – inc. Customer Director ExCo role



Customer research on wants and needs





Culture



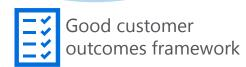
Pricing structure changes e.g. fees and charges, progressive pricing



Product propositions – Financial Fitness



Digital transformation programme





Who we are

- Well capitalised, liquid bank with further capital and funding opportunities
- A leading specialist player in a large, established and growing cards market

Current position

- We are better at understanding our customers and what they need
- Well progressed through the recalibration of the model:
 - Persistent debt
 - ROP income attrition
 - Customer and culture

Growth ambitions

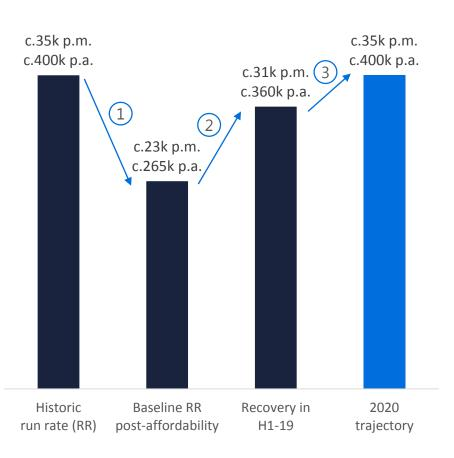
- Delivering profitable growth while recalibrating our model:
 - Strong new customer origination engine
 - CLI balance growth on strong upward recovery track
 - Credit card innovation (white label partnerships / self-employed card)
 - Digital programme
 - Cost programme
 - Unsecured personal loans opportunity
 - Leveraging core capabilities in credit risk and data and analytics

Financial targets

Targeting c.£2bn receivables and c.20-25% ROE in the medium term



Strong new customer origination engine

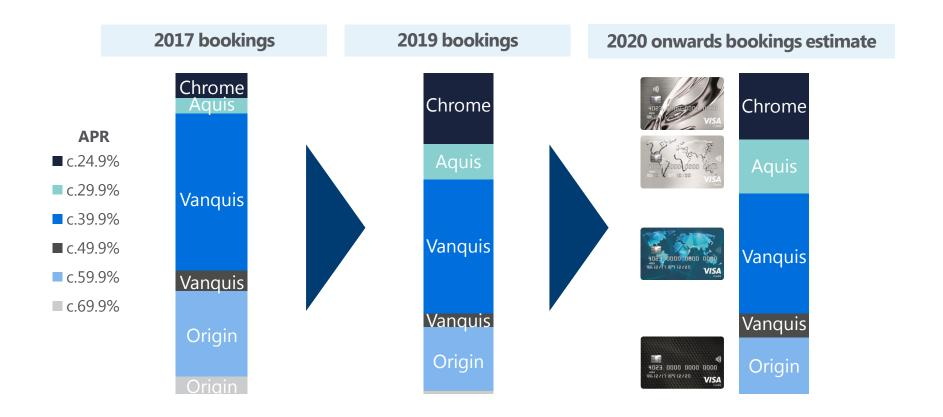


- 1 Run rate reduced as a consequence of multiple changes over recent years
- 2 H1-19 recovery as a consequence of changes to origination channels at the front end and improvements in data driven decisioning
- 3 Enhancements continue into 2020 around origination processes





Stable profitability in new bookings post mix change



- Vanquis Bank retains high inclusion, broad APR model
- Minimal impact on portfolio profitability



Credit line increase balance growth on strong upward recovery track

Credit line increase (CLI) incremental balance growth by year



By quarter



- Customer led CLIs are a core aspect of the low and grow model.
- CLI trends:
- 1 Reduction due to implementation of revised affordability processes (Nov-18) and persistent debt rules
- 2 Improvements progressing well through:
 - Use of mobile app
 - Refinement of CLI strategy rules
 - Reducing friction from customer journey
 - Moving to "always available" rather than campaign based







Innovation initiatives supporting growth in credit cards

Channel innovation – White label credit cards partnerships

Vanquis Bank
Vanquis Bank
Partner brand
Digital marketing specialism
Customer onboarding
Product (39.9% and 59.9%)
Credit decisioning, affordability and existing customer management
Customer servicing
Balance sheet

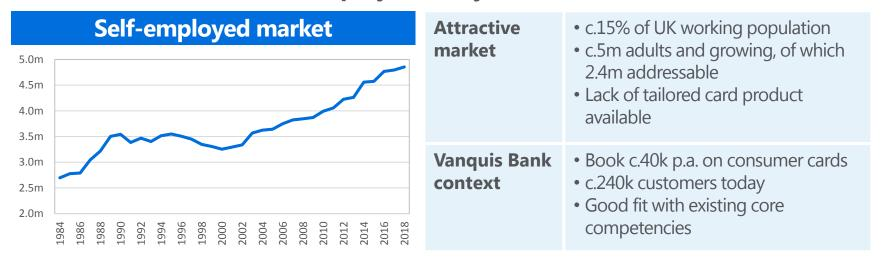
Timing	Working to Q1-20 launch with partner
Economics	 Attractive volume and standard profitability in medium term J-curve in initial years





Innovation initiatives supporting growth in credit cards

Product innovation – Self-employed ecosystem



Stage 1 – 2020	Stage 2 – 2021 onwards	Stage 3 – 2022	
 Develop tailored self-employed card through controlled small scale pilot 	 Launch tailored self-employed card across existing price points Development of bespoke features 	 Establish broader self-employed ecosystem Wider product and services Vanquis, PFG and select partners 	
Economics	Attractive volume and standard profitability in medium termJ-curve in initial years		



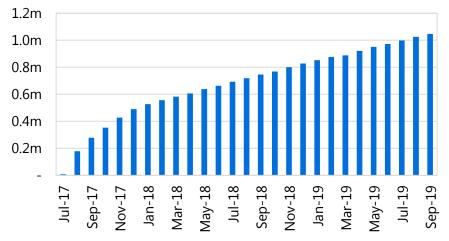


Our customers' appetite for digital is significant

Mobile app

- Over **1m** registered customers on the mobile app
- 85% of new customers register for the app
- **75%** of active customers used the app in the last 30 days
- Our mobile app customers log in on average 8
 times a month
- More than **£93m** in-app payments per month
- **75%** of Balance Transfers occur in-app:
 - In-app Balance Transfer delivering £761k
 balance growth per month
- 200k push notifications sent per month


Active customers registered on the app







Digital is already improving our customer experience and reducing cost



Chatbot Ivan

- Launched Mar-19 to automate customer SMS conversations
- Instigates c.70% of SMS conversations
- Improved customer response rates



Statements in the app

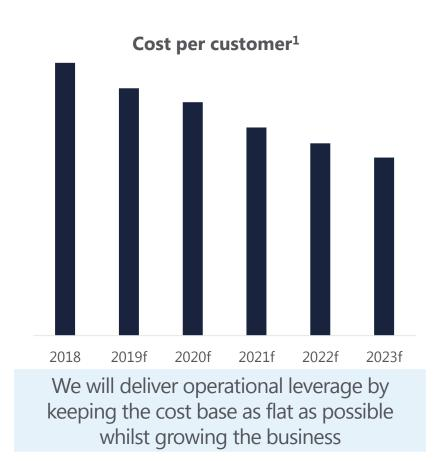
- Paper statements replaced by PDFs in the mobile app
- c.320k customers have gone paperless since launch in Sep-19
- c.£1.8m run rate saving p.a.

Vanquis Bank



Cost programme continues

- Robotic process automation
- Operational efficiency
- 3rd party costs and licences
- Removal of paper e.g. spent £10m on paper communications in 2018 – so far generated c.£3m p.a. of run rate savings from initiatives



Cost programme helps underpin medium term targets

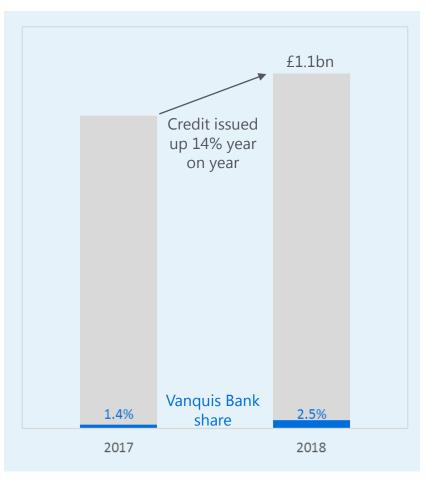
¹ Based on underlying operating costs, excluding growth initiatives





Large, attractive market opportunity in unsecured personal loans

Market size and share



Market attraction

- Credit issued rose 14% year on year in 2018 driven by a 20% increase in account openings
- Average credit issued per new loan fell slightly from £3,300 in 2017 to £3,100 in 2018
- 12% of Vanquis Bank customers held an unsecured personal loan with a peer lender at the end of 2018, showing the potential for further cross sell to the existing customer base

Source: PFG analysis of TransUnion data, Oct-19





Plan to become a leading player in the unsecured personal loans market



Successful phase 1

- Vanguis Bank to date:
 - c.£25m book
 - c.20k customers
 - Booking c.12k p.a.



Phase 2 in progress

- New Director of Loans appointed
- Finalising step change plan:
 - 25-59% APR price points
- Leveraging PFG capabilities:
 - Satsuma (marketing, decisioning, onboarding)
 - Vanguis Bank (funding, servicing / app, collections)



Medium term target

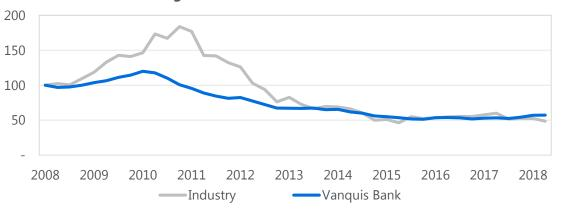
- A leading player
- £150m book:
 - Open market
 - Cross sell
- ROE c.20-25%
- J-curve in initial years



Strong credit risk management capability and expertise in data and analytics

Strong credit risk management capability

Credit card write offs % gross receivables*



- * Indexed to 100 Mar-08
 - Strong performance during previous downturn reflects:
 - Customer characteristics
 - Specialist operating model
 - Progressive tightening of underwriting in the lead up to the downturn
 - These core characteristics are still present and correct today

Demonstratable expertise in data and analytics

- Unique Provident Knowledge Universe
- 11 proprietary scorecards and 5 proprietary propensity models including machine learning techniques in our response modelling
- Decision science centre of excellence
- Exploring new sources of data -Open Banking pilot (live Q4-19)





Conclusion

Who we are	 ✓ Well capitalised, liquid bank with further capital and funding opportunities ✓ A leading specialist player in a large, established and growing cards market 					
Current position	 ✓ We are better at understanding our customers and what they need ✓ Well progressed through the recalibration of the model: Persistent debt ROP income attrition Customer and culture 					
Growth ambitions	 ✓ Delivering profitable growth while recalibrating our model: Strong new customer origination engine CLI balance growth on strong upward recovery track Credit card innovation (white label partnerships / self-employed card) Digital programme Cost programme Unsecured personal loans opportunity Leveraging core capabilities in credit risk and data and analytics 					
Financial targets	✓ Targeting c.£2bn receivables and c.20-25% ROE in the medium term					





Shamus Hodgson – Managing Director, Moneybarn



Executive summary

Who we are

• A leading player in vehicle finance for those underserved by mainstream lenders

Current position

- Strong consistent growth and ROA record
- No impact from FCA review of motor finance market and no known regulatory headwinds on the horizon

Growth ambitions

- Positioned for strong growth over the medium term in current markets
- Longer term, well positioned for move into adjacent near prime, expanding our addressable market

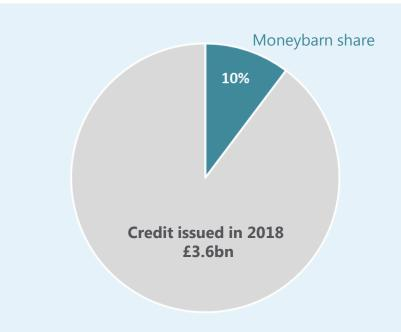
Financial targets

- Resilient business model (only secured hire purchase) and customers
- Funding opportunities
- Targeting c.£750m receivables and c.10% ROA in the medium term



A leading player in vehicle finance for those underserved by mainstream lenders

Moneybarn market size and share



 The car finance market for customers underserved by mainstream lenders is large, with opportunity for Moneybarn to continue to grow, particularly in the nearer prime space

Market attraction

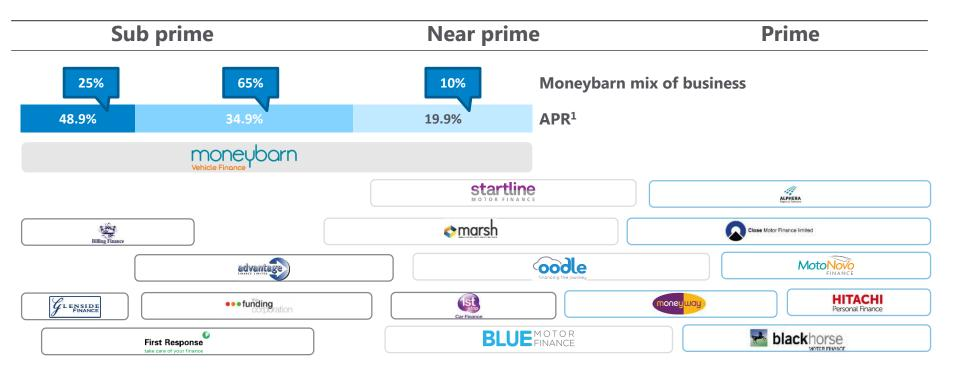
- Secured product
- Viewed as an essential cost so repayments are important e.g.:
 - Car needed to get to work
 - Commercial vehicles required to run business

Market features

- **Market**: Providers with a range of risk appetites across sub prime, near prime and prime
- **Model**: 3-5 year secured hire purchase via intermediaries, small levels of repeat loans
- Tech: Evolving from a manual process to increased digitisation e.g. auto-affordability and ID verification



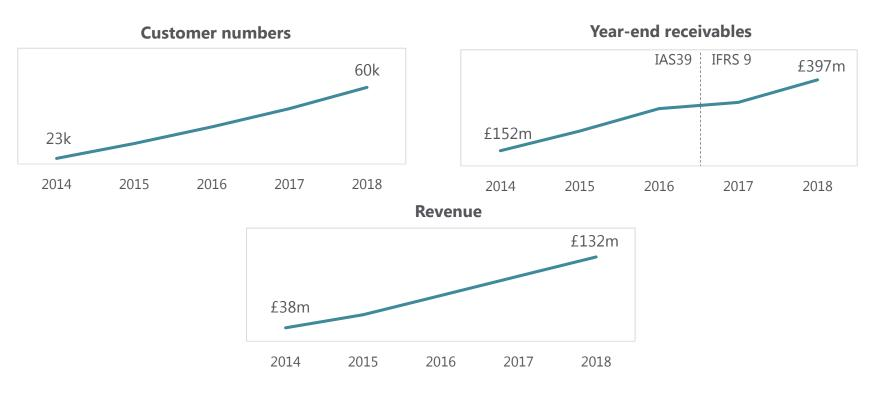
A leading player in vehicle finance for those underserved by mainstream lenders



¹ Average APR in each tier



Strong consistent growth and ROA record



- Continued strong growth since acquisition by PFG in 2014
- Strong and stable ROA maintained throughout
- Future revenues underpinned by growing book with c.58 month contracted term



Positioned for strong growth over the medium term in current markets

- Used motor finance market is large, robust and growing
- 2 Demonstrable competitive advantage
- 3 Evolving model across distribution, digital and asset classes
- Well placed to leverage low cost base through growth
- Strong credit quality control and resilient business model

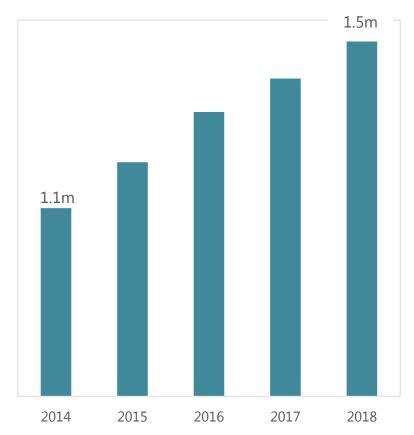






Used motor finance market is large, robust and growing, supporting our business today

Used car finance contracts¹



- 1 FLA (includes HP and PCP, not leases)
- 2 Mintel Car Finance report June 2019

- Used car finance continues to increase
- Although finance penetration is increasing, 78% of used cars (6.5m in 2018) purchased without finance²
- Consumer car finance market forecast to grow by 21% over the next 5 years²
- Strong consumer appetite 50% of licence holders would like to buy or lease a new or used car in the next 12 months, of which 27% would like to use finance²
- Total market opportunity remains significant – 38 million car drivers in the UK, of which 84% currently drive a car, 3% a van, 1% other vehicles and 14% don't currently drive²





Demonstrable competitive advantage

Technology ____



- Automated affordability
- Automated credit decisioning
- API interfaces

Service •



- High customer satisfaction scores
- Service proposition for intermediary partners

Scale benefits









- Scale
- Broad risk appetite
- · First mover with new internet affiliates



- Scorecards
- Decision science



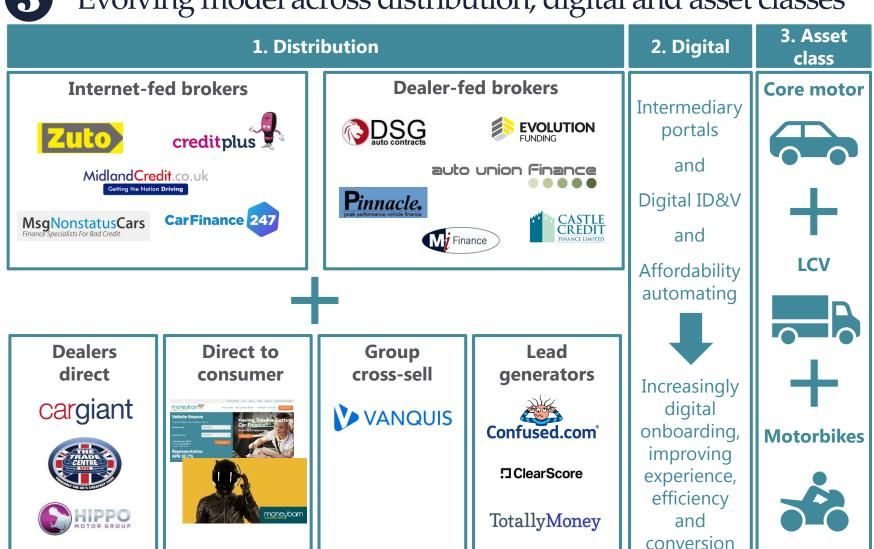
- · Technology and infrastructure
- Operational best practice
- Regulatory







Evolving model across distribution, digital and asset classes

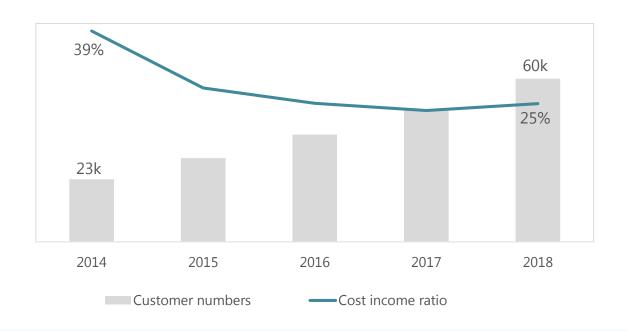








Well placed to leverage low cost base through growth



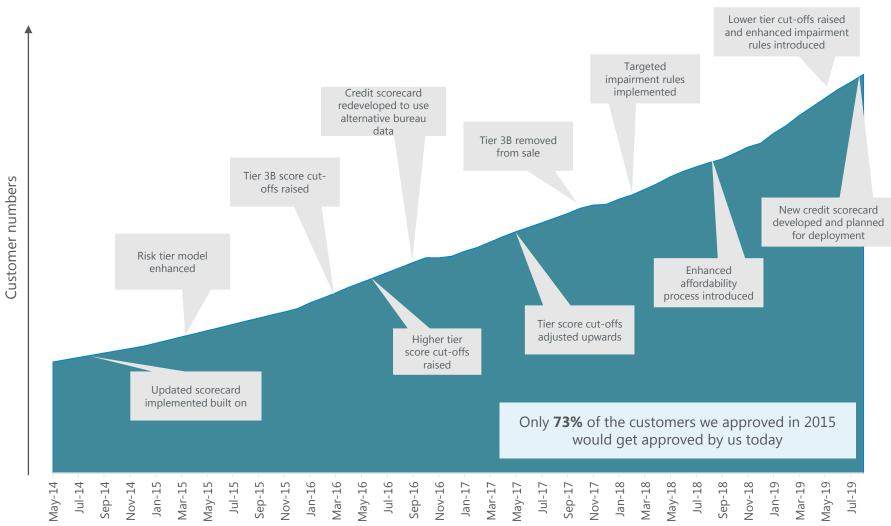
- Our cost income ratio has reduced significantly since acquisition
- Despite a modest increase in 2018 (a result of investment in systems and the senior management team), our cost income ratio still compares well with comparable businesses (S&U plc 2019 = 30%)
- Several years of investment mean we can increasingly drive efficiencies







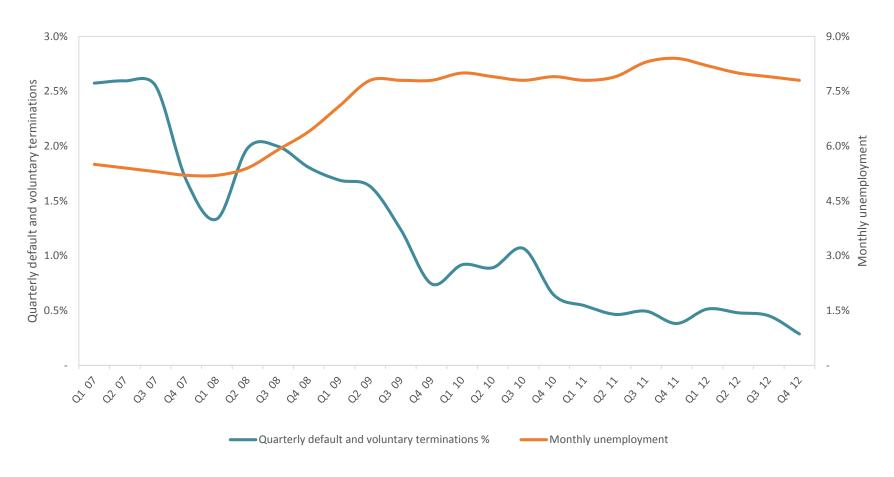
Strong credit quality control







And resilience in an economic downturn

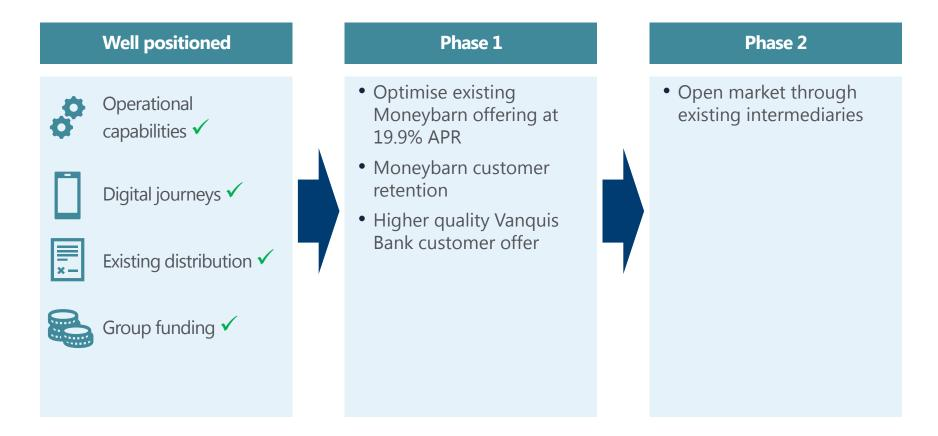


Resilience underpinned by security from hire purchase contracts





Longer term, well positioned to move further into adjacent near prime, expanding our addressable market





Conclusion

Who we are

✓ A leading player in vehicle finance for those underserved by mainstream lenders

Current position

- ✓ Strong consistent growth and ROA record
- ✓ No impact from FCA review of motor finance market and no known regulatory headwinds on the horizon

Growth ambitions

- ✓ Positioned for strong growth over the medium term in current markets
- ✓ Longer term, well positioned for move into adjacent near prime, expanding our addressable market

Financial targets

- ✓ Resilient business model (only secured hire purchase) and customers
- ✓ Funding opportunities
- **√** Targeting c.£750m receivables and c.10% ROA in the medium term







CCD

Chris Gillespie – Managing Director, CCD

Executive summary

Who we are

• Market leader in UK and ROI home credit and now a leading player in digital loans (high cost short term credit market)

Current position

- Re-engineered operating model developed and implemented following disruption in 2017:
 - FCA authorised and at the forefront of regulatory direction of travel (e.g. recording all issues of credit)
- Significant turnaround progress, especially on reducing a largely fixed cost base

Growth ambitions

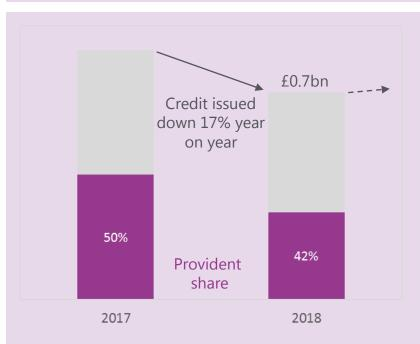
• Growth opportunities through evolution of product proposition in both home credit and Satsuma; and market consolidation

Financial targets

- Clear path to breakeven for 2020
- IT investment will deliver sustainable operational efficiency and improved capability
- Targeting c.£300m receivables and c.10% ROA in the medium term

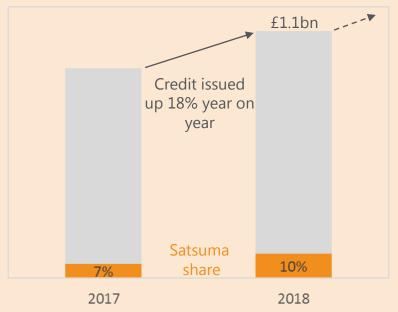
Market leader in home credit and a leading player in digital loans (high-cost short-term credit)

Provident



- Despite operational disruption, Provident still issued 42% of the credit in the market in 2018; this proportion remained stable through Q1-19
- Rest of market stable in 2017 and 2018

satsuma.



- Large, growing market driven by volume; new accounts grew 10% in 2017 and 2018
- Market size and growth illustrates strong consumer demand for digital loans
- Satsuma's market share rose further to 15% in Q1-19

Home credit is uniquely tailored to meet the needs of its customers

Typical customer characteristics



Lower than average incomes



Some reliance on government benefits



Overwhelming majority have bank accounts



Part time / casual work



Bumps in the road due to little leeway in income and outgoings



Increasing internet and smartphone usage

Customer needs

- Affordable weekly repayments
- Fixed costs with no additional fees or charges
- In built flexibility in the product and service
- Highly personal service
- Increasingly digital

FCA High Cost Credit Review published in December 2018 showed support for home credit

"The rise in arrears for home-collected credit is expected given that there are **no fees for late payments**, so this cannot be taken as a clear-cut indicator of financial distress. It could instead **reflect sensible use of the features** offered by the product."

"In summary, our analysis shows that customers who use home-collected credit over long periods do not appear to suffer significant economic harm."

"We do not intend to pursue any measures that limit or ban refinancing. Our objective on home-collected credit is not to cut off the supply of credit. We also recognise that it may be better for some customers to refinance, to keep weekly repayments low, rather than have a new loan."

CCD

Well progressed on recovery, with a clear path to 2020 breakeven and targeting c.10% ROA in medium term

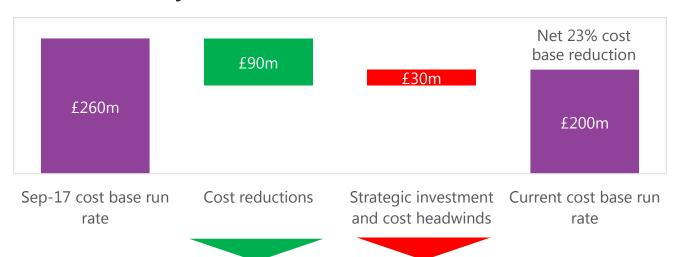
- 1 Developed and embedded new home credit employed operating model
- 2 Significant CCD cost reduction activity
- 3 Reintroduction of targets and performance management into home credit
- 4 Modernising home credit proposition through Provident Direct
- 5 Satsuma into profitability and continued growth
- 6 Clear CCD path to breakeven in 2020
- 7 CCD medium term profit opportunity



Developed and embedded new home credit employed operating model... a multi-year journey

2017		2018		2019	
,	 Major disruption on move to new operating model 	Jan	✓ Operating model agreed with FCA	Feb	✓ FCA support Provident Direct, balanced scorecard and variable
		Feb	✓ Full recovery plan agreed		
Sep	Placed under enhanced		with FCA		pay proposals
	supervision by the FCAFCA prohibits use of field targets and	Mar	✓ CCD recovery plan implementation	Mar	✓ High Cost Credit review requirements fully implemented
	incentives	Oct		Apr	✓ Balanced scorecard
Oct	 Discussions with FCA on 	Nov	✓ CCD FCA authorised		linked to variable pay test commenced
	proposed recovery plan	Dec	✓ Customer satisfaction		
Nov	✓ Recorded customer visits reintroduced• PwC appointed to	Dec	levels restored ✓ Rollout of new operating model completed		✓ New RoI controls and oversight programme commences
	provide assurance on recovery plan delivery		model completed	Jul	✓ Provident Direct trial commenced
				Aug	✓ National rollout of balanced scorecard and variable pay

2 Delivered over £90m reduction in costs since late 2017 partially offset by c.£30m of investment / headwinds



- Field and Head Office restructure:
 - 1,060 roles removed in the field during 2018 and 2019
 - 340 roles removed in head office during 2018 and 2019
 - 1,400 roles removed in total
- Changed ways of working
- Numerous cost saving initiatives implemented

- Oversight in new operating model compliance over 300 new roles created
- Legacy IT infrastructure upgrades
- Incremental complaints costs
- Living wage and pensions contribution
- Inflation

Cost base run rate reduced from c.£260m in Sep-17 to c.£200m for 2020

CCD

Reintroduction of targets and performance management in home credit



Challenges

- Post 2017 disruption:
 - Employed model, fixed cost
 - No targets or expectations of performance
 - No performance related variable pay
 - Focus primarily on compliance and oversight



Response

- Balanced scorecards for measuring field targets:
 - Activity
 - Collections
 - Lending
 - Oversight
- Monthly bonus



- FCA supported balanced scorecard with variable pay in Feb-19
- Iterative test and learn trials in the North West over Apr-19 to Jul-19
- Model rolled out nationally in Aug-19
- Ongoing period of learning and embedding with revised ways of working
- CEM performance dashboards reflecting the balanced scorecard rolled out in Sep-19
- Positive early results



Modernising home credit proposition through Provident Direct

- Evolution reflecting what customers tell us they want:
 - Receive loan direct
 - Pay back loan direct

Customer feedback:

"it goes out of the bank and its done... you don't have to worry about hanging around .. it takes all that out of it"

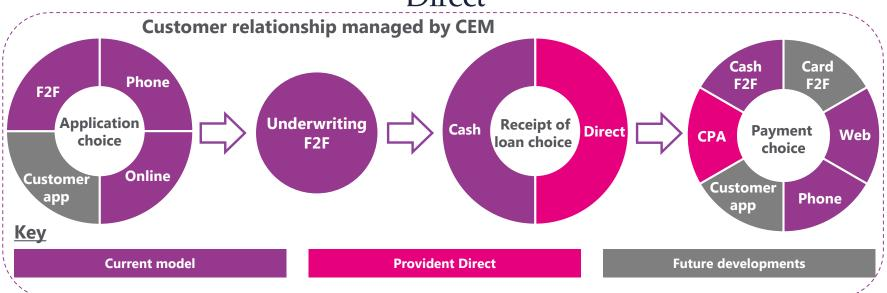
CEM feedback:

"I personally think the concept is brilliant [...] frankly to get with the times, particularly with new customers"





Modernising home credit proposition through Provident Direct



Hypothesis

- Customer choice
- More modern
- Operational efficiency
- Assist collections performance
- Attractive to new and returning customers

Status update

- Initial testing Q3-19 in one area office (Birmingham South):
 - 15% of loans issued during test
- Enhance functionality / capability addressing legacy system constraints
- Pilot Q1-20 in South Wales and South West to c.15% of business
- Full rollout anticipated progressively from Q2-20
- Expect at least c.30%+ of customers to borrow through Provident Direct over time



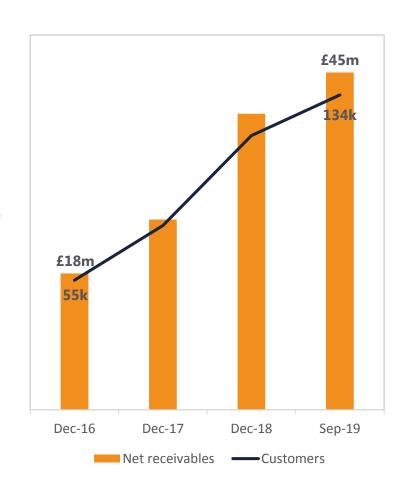
Satsuma into profitability and continued growth

Continued growth to no.3 position in HCSTC

- Built on the Provident DNA with a full end to end online journey
- Scale, model optimisation, credit tightening and efficiency actions move into profit during 2019 and for full year 2020; potential for continued growth; awaiting outcome of FCA review

Market extension into personal loans

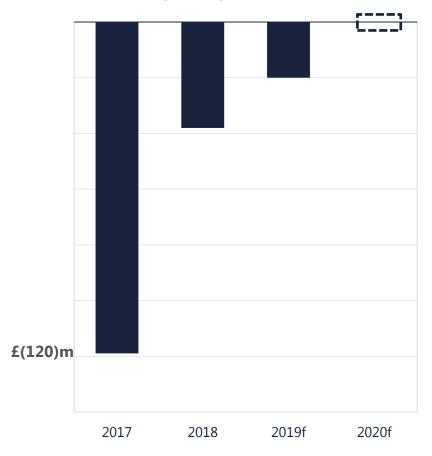
- Leveraging the platform, capability and distribution channels with Satsuma Personal Loans to expand our market and opportunity
- Launch H2-20:
 - £1k-5k loan for 1-5 years at a rep APR of <100%





Clear path to breakeven for 2020

CCD earnings progression



- Reduced loss in H2-19
- Q4-19 season peak is important to 2019 and 2020
- Cost base reduced to £200m in 2020
- Return to profitability in H2-20
- Breakeven for 2020 as a whole



Clear path to breakeven for 2020

Key drivers:

Net revenue improvement



Cost reduction

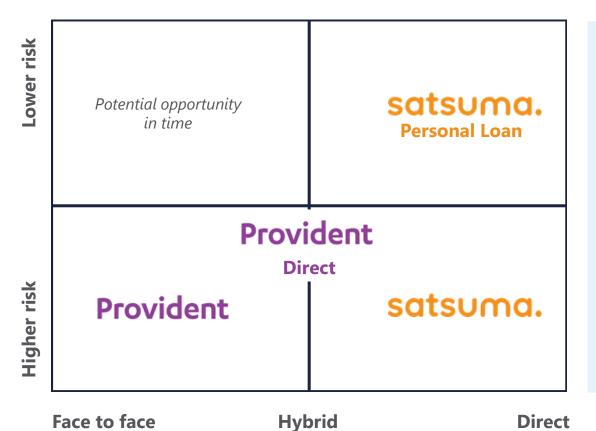


Cost base run rate now c.£200m

- Performance improvement Ways of working supported by balanced scorecard and variable pay
- Arrears management and support and various collections initiatives
- Provident Direct
- Benefit from actions taken in 2018 and 2019 (e.g. c.1,400 workforce reduction)
- Reducing the inflexibility of the cost base
- IT Investment to improve efficiency and resilience and underpin growth initiatives



Set up to deliver medium term profit opportunity



- ✓ Market leader
- ✓ Broadening product offer, addressing customer need
- ✓ Expanding addressable market
- ✓ Entry product journeys
- ✓ Well placed for future market consolidation



Medium term profit opportunity

Significant opportunity to build PBT

	Illustrative ¹ 2020	Illustrative leverage opportunity
Receivables	c.£250m	+£10m
RAM	80-85%	+80%
RLI	c.£210m	+£8.0m
Costs	c.£200m	-£1.0m
Interest	c.£10m	-£1.0m
PBT	Breakeven	+£6m

CCD's drivers

- IT investment required to deliver risk reductions, efficiency and capability
- Tightly controlled cost base partly enabled by IT investment
- Performance management
- Provident Direct
- Satsuma current and personal loans
- Market consolidation







¹ Illustrative based on Jun-19 receivables, RAM and interest costs and current run-rate on costs

Conclusion

Who we are

✓ Market leader in UK and ROI home credit and now a leading player in digital loans (high cost short term credit market)

Current position

- ✓ Re-engineered operating model developed and implemented following disruption in 2017:
 - FCA authorised and at the forefront of regulatory direction of travel (e.g. recording all issues of credit)
- ✓ Significant turnaround progress, especially on reducing a largely fixed cost base

Growth ambitions

✓ Growth opportunities through evolution of product proposition in both home credit and Satsuma; and market consolidation

Financial targets

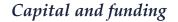
- ✓ Clear path to breakeven for 2020
- ✓ IT investment will deliver sustainable operational efficiency and improved capability
- √ Targeting c.£300m receivables and c.10% ROA in the medium term





Capital and funding

Simon Thomas – Chief Financial Officer





Executive summary

Capital

- Strong capital base relative to banking peers
- Highly capital generative business
- Allows progressive dividend growth towards 1.4x cover
- Potential capital opportunities to create further headroom through proactive management of regulatory capital:
 - ICAAP
 - Resolution of existing regulatory provisions

Funding

- Review has identified a number of opportunities to lower the cost of funding
- Moneybarn securitisation at advanced stage with counterparty
- Potential opportunity for Moneybarn to access Vanquis Bank retail deposits
- Other funding and liquidity opportunities to reduce funding cost being explored

Operating an efficient capital and funding structure to deliver the group's target ROE of 20-25%

Capital



Strong base for sustainable growth

CET 1 ratio	At 30 June 2019 £m
Net assets	678
Regulatory capital adjustments ¹	(196)
IFRS 9 transitional adjustment (85%) ²	156
Total regulatory capital ³	638
Risk weighted assets	2,262
CET 1 ³	28.2%
TCR ⁴	25.5%

Transitional impact of IFRS 9	£m
1 January 2018	9
1 January 2019	18
1 January 2020	28
1 January 2021	37
1 January 2022	46
1 January 2023	46
Total regulatory capital impact of IFRS 9	184

¹ Reflects deductions for the pension asset (net of deferred tax), goodwill, other intangible assets (net of deferred tax) and any proposed dividend

- The TCR reflects: (i) higher capital ratio for non-prime lenders; and (ii) impact of events in 2017, particularly in CCD
- TCR increased by c.£100m at the time of the rights issue for group wide conduct risk and CCD operational risk
- Regulatory capital headroom of c.£60m at 30 June 2019 compared with current board risk appetite of £50m
- ROE guidance of 20-25% based on TCR of 25.5%

² Reflects the year 2 transitional adjustment in respect of IFRS 9 – 85% of the opening IFRS 9 adjustment to net assets of £184.0m is added back for the purposes of calculating regulatory capital in 2019

³ Calculated on an accrued profits basis

⁴ Represents the group's minimum regulatory capital requirement as set by the PRA plus the fully loaded capital conservation buffer (2.5%) and counter cyclical buffer (1.0%)





Ability to generate capital to support growth and dividends

Regulatory capital headroom reconciliation – 6 months ending 30 June 2019

	£m	Notes for future years
Regulatory capital headroom at 1-Jan-19	100	
IFRS 9 transition	(18)	2020 impact = £28m, 2021 = £37m
IFRS 16 implementation	(26)	One-off impact in H1-19
РВТ	75	Your own view
Tax	(20)	Statutory tax rate + 8% bank surcharge on Vanquis Bank
Exceptional costs, net of tax	(32)	Additional c.£5m in H2-19
Share-based payments	2	£2m represents half-year charge
Pension contributions	-	£3m p.a from 2020 onwards
Capital released / (required) against receivables movement	4	Existing guidance: 5-10% receivables growth 2020+
Other	(1)	Movement in intangibles/other RWE movements
Headroom prior to dividends	82	
Dividends	(22)	Your own view
Regulatory capital headroom at 30-Jun-19	60	

Headroom against current TCR of 25.5% remains above Board's risk appetite of £50m based on management's plans and guidance

Capital



Potential of further capacity to support regulatory capital levels

- Further capacity to protect and strengthen capital levels through the following potential sources:
 - 1) Potential upside from finalisation of previously announced provisions:
 - ROP
 - Moneybarn FCA investigation
 - 2) Potential areas identified in the ICAAP:
 - Pension add-on (£28m)

- PRA review of ICAAP in Q1-20 with result expected in Q2-20
- ROE guidance of 20-25% based on TCR of 25.5%

Funding



Focus on efficient balance sheet management

Existing funding capacity and sources

	At 30 June 2019
VANQUIS	£m
Retail deposits	1,460
Liquid Assets Ratio ¹	29%

Non-bank group	£m
Revolving Credit Facility	235
Bonds	477
Total committed facilities available to non-bank	712

Future funding options



- Diversification
- Cost efficiency
- Long term stability



- Develop securitisation capabilities (at advanced stage)
- Moneybarn funded by retail deposits (opportunity, subject to PRA)
- Other liquidity and funding opportunities

¹ Proportion of Vanquis Bank deposits held in liquid assets

Funding



Exploring Moneybarn funding options

1. Advanced stage – Moneybarn bilateral securitisation

- We are in advanced dialogue to fund Moneybarn new business flows through a bilateral facility employing securitisation techniques
- Likely commencement in Q1-20
- Extends the group's funding headroom from Nov-20 to Jun-22
- Builds PFG capability in securitisation can be deployed elsewhere in the group
- Lower cost of funding than senior bond issuance
- Expect the securitisation to stabilise the nonbank group funding rate, consistent with internal plans and ROE guidance

2. Opportunity – Retail deposits in Moneybarn

- Access to retail deposits to fund Moneybarn would provide additional funding efficiencies for the group
- Deep liquid market of deposits available to support growth
- Lowers the cost of funding to produce stronger returns
- Currently examining a number of potential structures
- Formal proposal to the PRA in Q1-20
- Not included in internal plans or ROE guidance





Conclusion

Capital

- ✓ Strong capital base relative to banking peers
- ✓ Highly capital generative business
- ✓ Allows progressive dividend growth towards 1.4x cover
- ✓ Potential capital opportunities to create further headroom through proactive management of regulatory capital:
 - ICAAP
 - Resolution of existing regulatory provisions

Funding

- ✓ Review has identified a number of opportunities to lower the cost of funding
- ✓ Moneybarn securitisation at advanced stage with counterparty
- ✓ Potential opportunity for Moneybarn to access Vanquis Bank retail deposits
- ✓ Other funding and liquidity opportunities to reduce funding cost being explored

Operating an efficient capital and funding structure to deliver the group's target ROE of 20-25%



Investment case

Malcolm Le May – Chief Executive Officer





Investment case – Recap

Who we are

• Specialist lender for the 1 in 5 UK adults not well served by the mainstream

Current position

- Market leader with 2.4m customers across the group
- Resilient customers and businesses with counter cyclical opportunity
- Successfully managing through tougher regulation
- New Blueprint supports sustainable market leadership
- Q3 trading in line with internal plans

Growth ambitions

- Substantial opportunities to take the group forward:
 - Markets, products and digital
 - Costs, funding and capital
- Clear strategic focus to deliver our "Vision for the Future"
- Medium term direction to evolve Vanquis Bank to become a broader bank for the underserved

Financial targets

• Group medium term targets:

- Receivables growth 5-10% p.a. to c.£3bn (Current; £2.1bn)
- **ROE 20-25%**¹ (Current: c.18%)

- **Cost income ratio 38%** (2018: 43%)
- Dividend cover ≥ 1.4x
 (2018: 4.7x)

¹ Based on TCR of 25.5%



Investment case

Well progressed in repositioning for regulation and to capture future growth opportunities

2017

- Reset business models for regulation Reduction in revenue yields leading to a reduction in returns
- Management actions:
 - Improved governance and culture
 - Funding improvements (e.g. securitisation)
 - Significant cost reduction / efficiency
 - Developing growth opportunities

H1 2020



- Significant growth opportunities in all 3 divisions
- Ongoing cost efficiency
- Further capital and funding opportunities





Our strategic opportunity

	Now Medium term
VANQUIS	Growth – core cards innovations, loans, partnerships, self-employed Cost and digital focus Evolving model to new regulation
moneyborn credit you can trust	Continued core market growth Core market asset class, distribution and digital development Funding improvement – securitisation / retail deposits Near prime market
Provident satsuma.	Provident recovery to breakeven Provident efficiency / IT Digitising customer proposition Provident Direct Satsuma personal loan
Provident Financial Group	Cost efficiency Capital efficiency Structure and target operating model Organic growth / sector consolidation





Sustainable, attractive shareholder returns based on medium term targets





Loan book c.£3bn

c.5-10% growth p.a. over next 5 years (Current: £2.1bn)



Cost income ratio 38%

in 2022 (2018: 43%)



ROE c.20-25%

in 2021 (Current: c.18%)




Dividend cover $\geq 1.4x$

Evolving cover as CCD returns to profitability (2018: 4.7x)





Loan book c.£2bn





ROE c.20-25%





Loan book c.£750m (Current: £490m)





ROA c.10%



Loan book c.£300m

Provident satsuma.

(Current: £235m)



ROA c.10%

We help put people on a path to a better everyday life



Contact details

Provident Financial plc

No.1 Godwin Street

Bradford

BD1 2SU

Contacts:

Gary Thompson – Director of Group Finance and Investor Relations

Vicki Turner – Group Financial Controller

Telephone: +44 (0)1274 351900

Email: investors@providentfinancial.com

Website: www.providentfinancial.com

DISCLAIMER – CAUTIONARY STATEMENT

This document has been prepared by Provident Financial plc (the "Company"). It was prepared for the purpose of the presentation(s) given to the Company's stakeholders at the Capital Markets Day on 7 November 2019. This document and the other matters and video presented at such meeting (including any oral briefing and any question-and-answer session) (the "Capital Markets Day Materials") should not be regarded as a recommendation or investment or other advice.

The information in the Capital Markets Day Materials may include forward looking statements, which are based on assumptions, expectations, valuations, targets, estimates, forecasts and projections about future events. These can be identified by the use of words such as 'short term', medium term', 'long term', 'expects', 'aims', 'targets', 'seeks', 'anticipates', 'plans', 'intends', 'prospects' 'outlooks', 'projects', 'forecasts', 'believes', 'estimates', 'potential', 'possible', and similar words or phrases. These forward looking statements are subject to risks, uncertainties and assumptions about the Company and its subsidiaries (which together comprise the "Group") and its securities, investments and the environment in which it operates, including, among other things, the development of its business and strategy, any corporate activity undertaken by the Group, trends in its operating industry, changes to customer behaviours and covenant, macroeconomic and/or geopolitical factors, changes to its board and/or employee composition, exposures to terrorist activity, IT system failures, cyber-crime, fraud and pension scheme liabilities, changes to law and/or the policies and practices of the Bank of England, the PRA, the FCA, the Central Bank of Ireland and/or other regulatory and governmental bodies, inflation, deflation, interest rates, exchange rates, changes in the liquidity, capital, funding and/ or asset position and/or credit ratings of the Group, future capital expenditures and acquisitions and the UK's exit from the EU.

In light of these risks, uncertainties and assumptions, the events in the forward looking statements may not occur. Forward looking statements involve inherent risks and uncertainties. Other events not taken into account may occur and may significantly affect the analysis of the forward looking statements. No member of the Group or their respective directors, officers, employees, agents, advisers or affiliates gives any assurance that any such projections or estimates will be realised or that actual returns or other results will not be materially lower than those set out in the Capital Markets Day Materials. All forward looking statements should be viewed as hypothetical. No representation or warranty is made that any forward looking statement will come to pass. No member of the Group or their respective directors, officers, employees, agents, advisers or affiliates undertakes any obligation to update or revise any such forward looking statement following the publication of the Capital Markets Day Materials nor accepts any responsibility, liability or duty of care whatsoever for (whether in contract, tort or otherwise) or makes any representation or warranty, express or implied, as to the truth, fullness, fairness, merchantability, accuracy, sufficiency or completeness of, the information in the Capital Markets Day Materials.

Any statements relating to future estimated cost savings relate to future actions and circumstances which, by their nature, involve risks, uncertainties and contingencies. As a result, any cost savings referred to may not be achieved, may be achieved later or sooner than estimated, or those achieved could be materially different from those estimated.

No statement in the Capital Markets Day Materials is intended as a profit forecast or estimate for any period. No statement in the Capital Markets Day Materials should be interpreted to indicate a particular level of profit and, as a consequence, it should not be possible to derive a profit figure for any future period from the Capital Markets Day Materials.

The information contained in the Capital Markets Day Materials has not been independently verified and no representation or warranty, express or implied, is made as to, and no reliance should be placed on, the fairness, accuracy, completeness or correctness of the information or opinions contained herein or therein. Such information may be subject to updating, revision, verification and amendment and such information may change materially.

The information, statements and opinions contained in the Capital Markets Day Materials, do not constitute or form part of, and should not be construed as, any public offer under any applicable legislation or an offer to sell or solicitation of any offer to buy any securities or financial instruments or any advice or recommendation with respect to such securities or other financial instruments.

The distribution of the Capital Markets Day Materials in certain jurisdictions may be restricted by law. Recipients are required by the Company to inform themselves about and to observe any such restrictions. No liability to any person is accepted in relation to the distribution or possession of the Capital Markets Day Materials in any jurisdiction.

By attending the presentation to which the Capital Markets Day Materials relate (whether in person, by telephone or webcast) and/or by reading or listening to the Capital Markets Day Materials you will be taken to have represented, warranted and undertaken that you have read and agree to comply with the contents of this disclaimer.

Certain figures contained in the Capital Markets Day Materials, including financial information, may have been subject to rounding adjustments. Accordingly, in certain instances, the sum or percentage change of the numbers contained in the Capital Markets Day Materials may not conform exactly to the total figure given.