Provident Financial plc 2008 Interim Results Presentation

our approach

30 July 2008

Our presentation today

- Overview
- Financial review
- Consumer Credit Division
- Vanquis Bank
- Summary and outlook

Peter Crook Andrew Fisher Peter Crook Peter Crook

Highlights

Delivering high-quality growth

- Customer numbers
- Profit before tax from continuing operations
- Adjusted EPS* from continuing operations

up 10.5% to over 2.0m

up 34.3% to £51.3m

up 27.6% to 28.2p

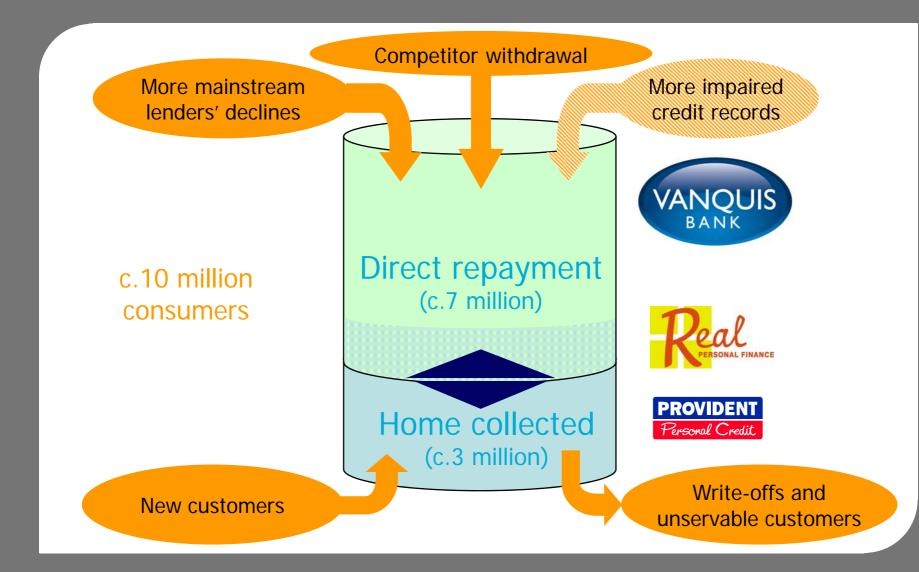
- Interim dividend 25.4p
- Funding headroom on committed facilities

25.4p per share

over £380m

Group strategy

Addressing the UK non-standard lending market



Market conditions

Favourable conditions, well suited to the group's business model

- Favourable conditions for Provident Financial, as mainstream and other non-standard lenders restrict the supply of credit
 - worsening economic environment
 - continuing liquidity issues
- Provident Financial's businesses are inherently robust through a cyclical downturn...
 - uniquely close to customers
 - small-sum, short-term credit
 - customers have restricted access to other sources of credit
 - customers carry relatively low levels of indebtedness
- ...although increasingly cautious in our lending decisions due to pressure on customers' disposable incomes from price inflation and the outlook for unemployment
- Provident Financial has a strong funding position

Delivering high-quality growth

Consistently improving the quality of lending

- Provident Financial has been consistently taking action to improve the quality of its lending and enhance its collections processes over the past two years
- Consumer Credit Division
 - credit decisioning for agent and non-agent sourced customers using internal and, in the near future, external data
 - significant enhancements made to behavioural scoring systems
 - enhanced central collections capability to supplement field collections and manage heavy arrears cases more effectively
 - new performance management systems introduced across field and agent force
 - roll-out of new agent commission system to reinforce field collections expected to improve agent effectiveness through higher retention
 - sales and marketing initiatives now being managed to ensure an appropriate balance between sales and collections capacity

Delivering high-quality growth (continued)

Consistently improving the quality of lending

• Vanquis Bank

- consistent application of a "Low & Grow" strategy
- significant tightening of underwriting since 2006 as part of a package of measures to reposition the business
- continuous refinement of highly bespoke underwriting and credit line increase criteria
- credit criteria tightened four times in last twelve months to drive up riskadjusted return and protect against deteriorating economic conditions
- series of actions to enhance collections processes and resource allocation at Chatham following May 2008 review

Summary of first half

Delivering high-quality growth

- High-quality growth in customers and profits delivered in both the Consumer Credit Division and Vanquis Bank
- Stable impairment levels in both businesses
- Real Personal Finance market test progressing well
- Strong funding and liquidity positions in place to execute in full our internal growth plans
- Favourable market conditions for Provident Financial
- Increasingly cautious lending decisions moderating top-line growth

2008 Interim Results Presentation

Financial review

Profit before taxation from continuing operations

	2008 £m	2007 £m	Change £m
Consumer Credit Division	50.2	47.0	3.2
Vanquis Bank	3.0	(4.2)	7.2
Yes Car Credit (collect out)	(1.0)	(1.2)	0.2
Central - Costs - Interest receivable	(2.7) 1.8	(4.5) 1.1	1.8 0.7
Total central	(0.9)	(3.4)	2.5
Profit before tax	51.3	38.2	13.1
Earnings per share*	28.2p	22.1p	
Dividend per share	25.4p	25.4p	

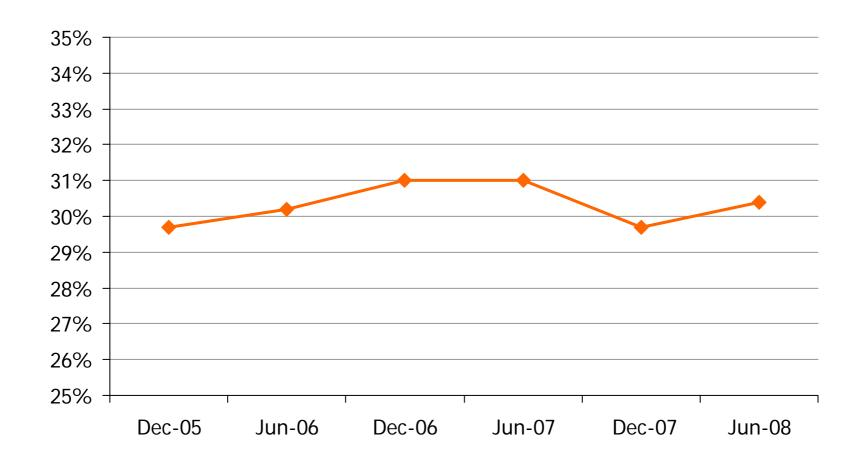
* adjusted, as set out in Note 7 of the Interim Report

Income statement

	2008 £m	2007 £m	Change %
Customer numbers ('000)	1,661	1,553	7.0
Average customer receivables	689.5	630.0	9.4
Revenue	324.0	292.0	11.0
Impairment	(121.2)	(107.4)	(12.8)
Revenue less impairment	202.8	184.6	9.9
Costs	(134.3)	(120.4)	(11.5)
Interest	(18.3)	(17.2)	(6.4)
Profit before tax	50.2	47.0	6.8
Impairment as a % of revenue*	30.4%	31.0%	

* measured across the 12 months to 30 June

Impairment as a % of revenue



IFRS 7 disclosures: % of closing Home Credit receivables as at 30 June

	2008	2007
	%	%
In order	32.3	31.7
In arrears: - Past due but not impaired - Impaired	11.2 56.5	10.9 57.4
TOTAL	100.0	100.0

Vanquis Bank

Income statement

Γε	% of ave. eceivables*	2008 £m	2007 £m	Change %
Customer numbers ('000)		374	289	29.4
Average customer receivables		162.0	107.8	50.3
Revenue	53.3%	42.9	27.8	54.3
Impairment	19.6%	(16.5)	(12.8)	(28.9)
Revenue less impairment	33.7%	26.4	15.0	76.0
Costs		(19.2)	(16.6)	(15.7)
Interest		(4.2)	(2.6)	(61.5)
Profit / (loss) before tax		3.0	(4.2)	n/a
Impairment as a % of revenue*		36.8%	50.1%	

* measured across the 12 months to 30 June

Vanquis Bank

IFRS 7 disclosures: % of closing receivables as at 30 June

	2008	2007
	%	%
In order	86.1	85.7
In arrears: - Past due but not impaired - Impaired	- 13.9	- 14.3
TOTAL	100.0	100.0

Profit before taxation from continuing operations

		2008 £m	2007 £m	Change £m
Consumer Credit Division		50.2	47.0	3.2
Vanquis Bank		3.0	(4.2)	7.2
Yes Car Credit (collect out)		(1.0)	(1.2)	0.2
Central - Costs - Interest receivable		(2.7) 1.8	(4.5) 1.1	1.8 0.7
Total central		(0.9)	(3.4)	2.5
Profit before tax	up 34.3%	51.3	38.2	13.1
Earnings per share*	ир 27.6%	28.2p	22.1p	
Dividend per share		25.4p	25.4p	

* adjusted, as set out in Note 7 of the Interim Report

Balance sheet as at 30 June

	2008 £m	2007 pro forma [*] £m
Receivables:		
- Consumer Credit Division	701.7	623.9
- Vanquis Bank	177.5	114.3
- Yes Car Credit	16.3	60.8
	895.5	799.0
Pension asset	57.9	65.1
Borrowings**	(678.2)	(582.1)
Other	5.1	4.1
Net assets	280.3	286.1
Equity ^(†) : Receivables	22.9%	26.0%
Gearing (††)	2.9x	2.4x

* ongoing UK operations ** including the fair value of derivatives used to hedge US\$ private placement notes
† excluding the net pension asset & after deducting the interim dividend
† excluding the net pension asset

Regulatory capital at 30 June 2008

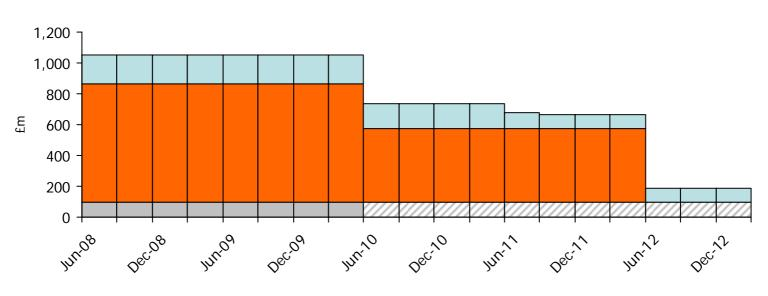
	Basel II £m
Risk weighted assets	783.2
Pillar I capital requirement	68.6
Tier 1 capital	213.4
Tier 2 capital	100.0
Total capital	313.4
Total capital as a % of Pillar I capital requirement	457%

Borrowings and committed facilities

	£m
Committed facilities: - Syndicated bank facilities - Bilateral bank facilities - Private placement notes - Subordinated bonds	707.5 55.0 190.1 100.0
Total committed facilities	1,052.6
Borrowings on committed facilities as at 30 June 2008*	668.1
Committed headroom available	384.5

* including the fair value of derivatives used to hedge US\$ private placements notes

Maturity of committed borrowing facilities



□ Subordinated bonds □ Syndicated & bilateral bank facilities □ Private placements

- Senior issuer default rating of BBB+ from Fitch Ratings maintained with stable outlook
- 2008 interest cost substantially fixed at around 6.50%

Surplus capital

- Target ratio of 15% ordinary shareholders' capital to receivables
- Approximately £70m of surplus capital as at 30 June 2008 against this target ratio, excluding the pension asset and taking into account dividend flows
- In view of the high dividend payout ratio, this surplus will be retained in the near term to fund growth opportunities and provide a sensible degree of strategic flexibility

2008 Interim Results Presentation

Consumer Credit Division

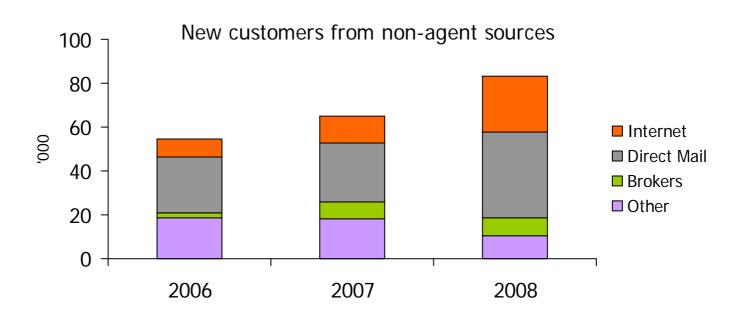
Review

- Lending model
- Development of sales channels
- Change programme
- Real Personal Finance

Community based lending model: robust through the economic cycle

- Regular face-to-face contact with our customers...
 - all loans are underwritten face-to-face in the customer's home
 - our Home Credit customers are visited by our agents every week
 - this means that we make over 80 million visits each year
- ...allows us to routinely manage changes to their personal circumstances...
 - national network of over 11,500 agents and over 300 branches to react quickly and manage changes in local economic circumstances
 - loans remain short-term, small value and affordable
 - customers have relatively low indebtedness
 - agents routinely deal with changes to customers' circumstances, including assessing the impact of price inflation on disposable income and affordability
- ...making us uniquely placed to manage any changes in economic conditions effectively
 - we respond to warning signs of early strain, often before the event happens
 - we respond to signs of recovery and resume profitable lending quickly, whilst other remote lenders can only see impaired historic credit records

New channel development delivering sustainable growth



- Volumes generated from new channels are delivering sustainable, profitable growth
- Modest underlying growth in the servable population
- Current customer growth rate also reflects the undersupply of credit to the non-standard market
- Competitive landscape in home credit

Change programme progressing well

Roll-out of Focus platform

- provides a platform for future business initiatives
- successfully implemented in approximately 80% of branches, with minimal business disruption
- will be fully rolled-out ahead of plan by late summer
- Agent commission scheme
 - prioritised ahead of hand-held technology
 - field trials concluded successfully in May
 - now being rolled-out into Focus branches
 - expected to benefit impairment performance and agent retention
 - roll-out ahead of plan

Change programme progressing well

Credit and arrears management

- continuous enhancement to data analytics used in arrears management
- preparing for increased use of external (CRA) data in credit application decisioning (2009)
- next generation of data analytics to support behavioural scoring system under development (2009)

Real Personal Finance

A natural extension of the core Home Credit business



- Targeting up to 200,000 Home Credit customers who climb up the credit ladder each year
- Customer base is immediately adjacent to the home-collected segment
- Will be progressively augmented by direct business via brokers and the internet
- Underwritten face-to-face in the home
- Average unsecured loan advance is £1,700 repayable monthly by direct debit over 3 years
- Leverages off the existing Home Credit branch infrastructure and customer database
- High-return opportunity

Real Personal Finance

Progress to date

- Currently in around 50 locations
- Early business metrics encouraging
 - receivables of approximately £5m
 - arrears levels well within expectations
- Two-thirds of customers have had a previous relationship with Home Credit
- Investment in 2008 is relatively small
- Decision on pace and scale of national roll-out to be taken later this year
- Likely to remain at current number of locations until next spring

2008 Interim Results Presentation

Vanquis Bank

Vanquis Bank

Review

- Lending model
- Customer and receivables growth
- Profitability
- Chatham call centre relocation

Lending model

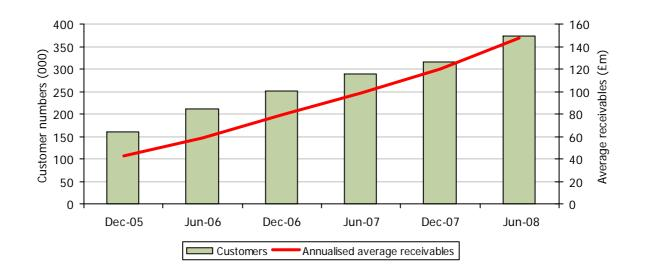
Closer to our core customers

Different to mainstream card issuers

- specifically designed as a non-standard credit card
- application and underwriting process includes a telephone interview
- initial line assignments are low, normally £250, which then grow as customers demonstrate performance
- intensive customer interface from our call centre in Chatham
- credit bureau data is <u>re-checked</u> regularly for existing customers to mitigate the risk of over-indebtedness

Customer and receivables growth

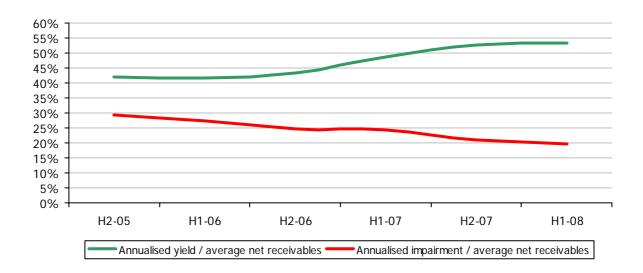
On track to meet medium-term targets



- On track to achieve 2010 targets of 500,000 customers and £300m of receivables
- Promising development of affinity relationships with mainstream issuers

Profitability

On track to meet medium-term targets



- Now close to target risk-adjusted margin of 35%
- Consistent with a 30% post-tax return on equity in 2010

Development plans

Good progress being made

• Chatham call centre

- new facility capable of serving up to 750,000 accounts
- on track to be occupied later this summer
- IT also being upgraded this year to accommodate further growth

2008 Interim Results Presentation

Summary and outlook

Summary and outlook

"Our decision to be increasingly cautious in our approach to granting new credit over the last 12 months has resulted in the group's businesses delivering high-quality customer and profit growth. The group's strong funding position leaves it well placed to continue doing so through the second half of 2008."

2008 Interim Results Presentation

Questions

Provident Financial plc 2008 Interim Results Presentation

our approach

30 July 2008